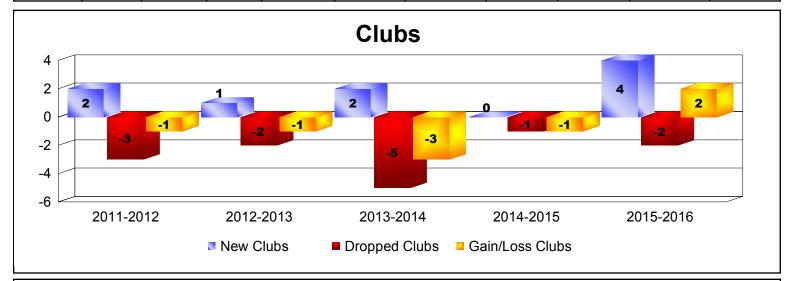
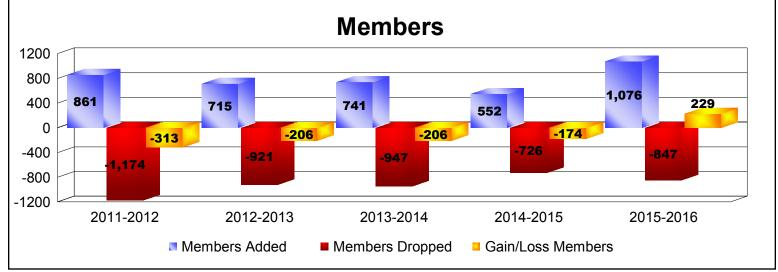
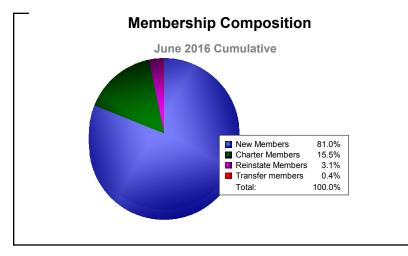
District 355 D

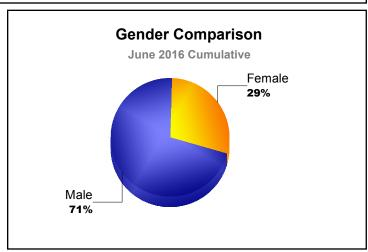
As of June 2016 Cumulative

Year	New Clubs	Dropped Clubs	Gain/ Loss Clubs	New Members	Charter Members	Reinstate Members	Transfer Members	Total Member Added	Total Members Dropped	Gain/ Loss Members
2011-2012	2	-3	-1	699	75	80	7	861	-1174	-313
2012-2013	1	-2	-1	642	37	25	11	715	-921	-206
2013-2014	2	-5	-3	617	78	33	13	741	-947	-206
2014-2015	0	-1	-1	505	16	28	3	552	-726	-174
2015-2016	4	-2	2	872	167	33	4	1076	-847	229
Average	2	-3	-1	667	75	40	8	789	-923	-134









MBR0065 Page 1 of 1 9/15/2016 10:44:39AM